

Powered by Ideas. Driven by Values.

Benchmark S&P BSE 500 TRI

Rationale

A diversified Multicap Index

Investment Horizon

3-year rolling, All weather equity allocation

Key Facts Inception Date: Feb 2022

Fund Manager: Varun Goenka

Total Experience: 21 years

Subscription (By invitation only) Minimum Investment:

₹50 Lakhs Mode:

Funds and / or Stock Transfer

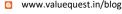
Portfolio Facts:

Firmwide AUM: ₹11,362 cr

Follow

@ValueQuest <

@VQIndia



/valuequestinvestment-advisors

ValueQuest SEBI Registration No: INP000003724

VALUEQUEST (VQ) - POISE

Faster Cap x High capital efficiency x Low friction growth x Q.GARP = All weather ALPHA "across market cycles"

Portfolio Objective

VQ POISE focuses on investing within a curated universe of top quartile companies across sizes, sectors and themes with high capital efficiency and low frictions to growth. As much as industry & stock selection, the investment framework focuses on industry & stock elimination, to reduce errors of commission and possible frictions to lower returns.

Portfolio Strategy and Approach



Optimal duration: 1-3 years rolling view









Investment Framework



Team Execution + Passion + Principles

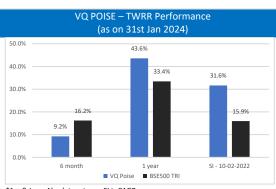


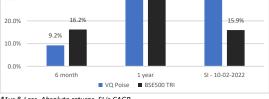
Growing fish in a growing pond



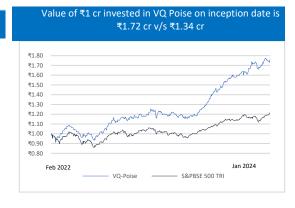








*1yr & Less, Absolute returns, SI is CAGR



Sectoral Allocation	
Sector	Allocation %
BANK / NBFC	33.50
TECHNOLOGY	12.87
BUILDING MATERIALS	9.36
CONSUMER	7.61
OTHERS	7.26
PHARMA	7.17
FINTECH	6.14
AUTOMOBILE	5.00
FINANCIAL SERVICES	2.46
CASH	8.64
TOTAL	100.0

Market Capitalization		
Large Cap	24.71%	
Mid Cap	04.57%	
Small Cap	62.08%	
Cash	08.64%	
TOTAL	100.00	

Market Cap	₹crs
Weighted Average	76,452
Median	19.129

Disclosures

- All clients have an option to invest in the product / strategy directly, without intermediation of persons engaged in distribution services.
- Performance related information provided in this document is not verified by SEBI. The performance shown above does not guarantee future results.
- Returns are net of fees and expenses.
- The Performance figures are aggregate of all clients under respective strategies; the investor's actual portfolio returns may differ.
- https://www.apmiindia.org/apmi/welcomeiaperformance.htm?action=PMSmenu
- Firmwide AUM also includes AIF & Advisory AUM.

Risk Factors & Disclaimers

This document prepared by ValueQuest Investment Advisors Private Ltd, is meant for the sole use of the recipient and not for public circulation. The information contained herein is obtained based on internal data and publicly available information and other sources believed to be reliable. ValueQuest does not claim or warrant the accuracy, correctness or completeness of the data mentioned herein. Past performance is not a guide for future performance. Readers shall be fully responsible / liable for any decision taken based on this presentation. Readers should before investing make their own investigation and seek appropriate professional advice. Investments in Securities are subject to market and other risks and there is no assurance or guarantee that the objectives of any of the strategies of the Portfolio Management Services will be achieved. Clients under Portfolio Management Services are not being offered any guaranteed/assured returns. Clients have an option of direct on-boarding without intermediation of persons engaged in distribution services. The distribution of this document in certain jurisdictions may be restricted by law, and persons in whose possession this document comes, should inform themselves about and observe any such restrictions. Performance of each investor portfolio may vary from that of other investors and that generated by the Investment Approach across all investors because of 1) the timing of inflows and outflows of funds; and 2) differences in the portfolio composition because of restrictions and other constraints